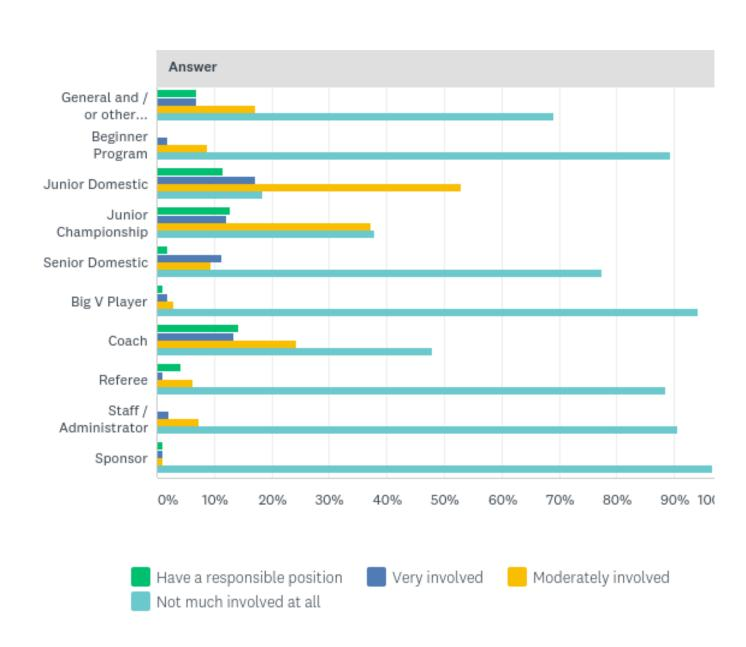


Survey of Club Participants

225 Total Responses

Q2: How are you involved with the club?

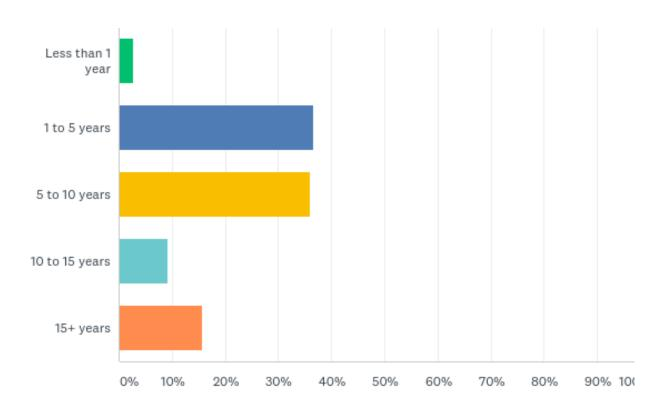
Answered: 185 Skipped: 40



	HAVE A RESPONSIBLE POSITION	VERY INVOLVED	MODERATELY INVOLVED	NOT MUCH INVOLVED AT ALL	TOTAL
General and / or other committees	6.90% 8	6.90% 8	17.24% 20	68.97% 80	116
Beginner Program	0.00% 0	1.94% 2	8.74% 9	89.32% 92	103
Junior Domestic	11.49% 20	17.24% 30	52.87% 92	18.39% 32	174
Junior Championship	12.86% 18	12.14% 17	37.14% 52	37.86% 53	140
Senior Domestic	1.89% 2	11.32% 12	9.43% 10	77.36% 82	106
Big V Player	0.99% 1	1.98% 2	2.97% 3	94.06% 95	101
Coach	14.29% 17	13.45% 16	24.37% 29	47.90% 57	119
Referee	4.17% 4	1.04% 1	6.25% 6	88.54% 85	96
Staff / Administrator	0.00%	2.11%	7.37% 7	90.53% 86	95
Sponsor	1.14%	1.14%	1.14%	96.59% 85	88

Q3: How long have you been involved with the club?

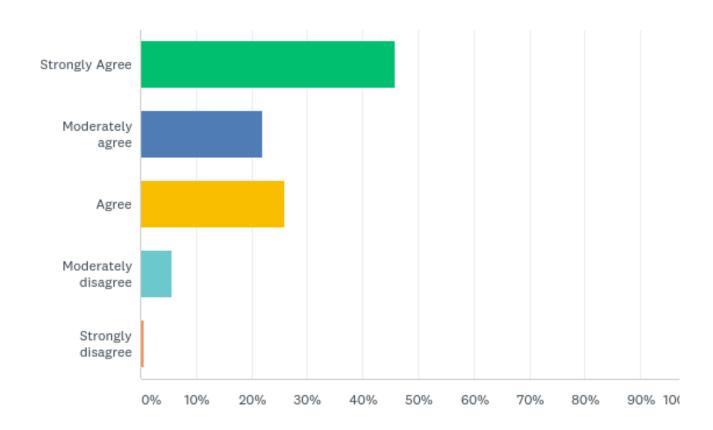




ANSWER CHOICES	RESPONSES
Less than 1 year	2.69% 5
1 to 5 years	36.56% 68
5 to 10 years	36.02% 67
10 to 15 years	9.14% 17
15+ years	15.59% 29
TOTAL	186

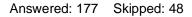
Q4: How do you feel about our purpose?

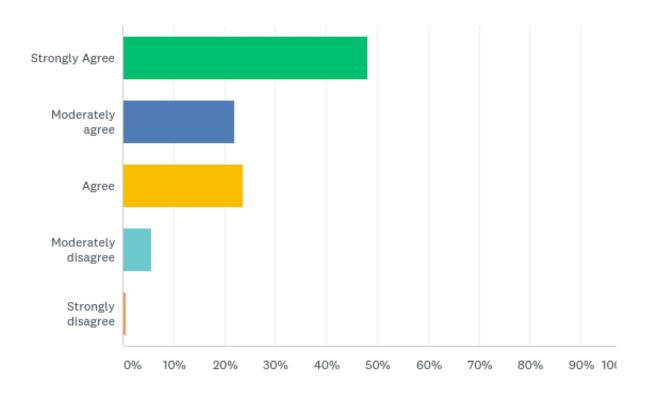
Answered: 177 Skipped: 48



ANSWER CHOICES	RESPONSES	
Strongly Agree	45.76%	81
Moderately agree	22.03%	39
Agree	25.99%	46
Moderately disagree	5.65%	10
Strongly disagree	0.56%	1
TOTAL		177

Q5: How do you feel about our vision statements?

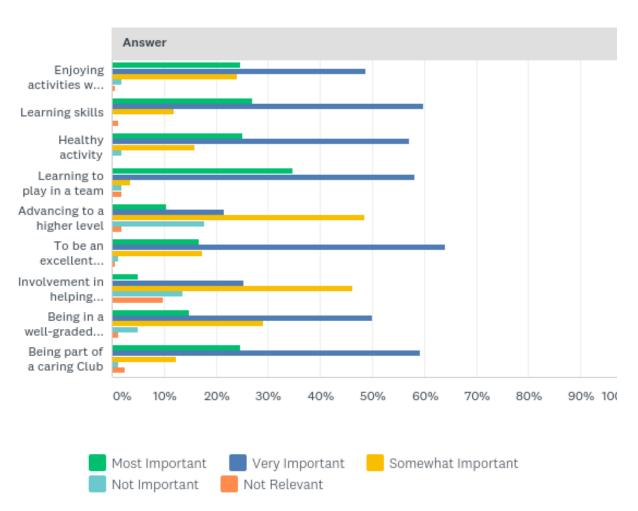




ANSWER CHOICES	RESPONSES	
Strongly Agree	48.02%	85
Moderately agree	22.03%	39
Agree	23.73%	42
Moderately disagree	5.65%	10
Strongly disagree	0.56%	1
TOTAL		177

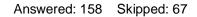
Q6: Thinking back to when you joined the Club how important were each of the following?

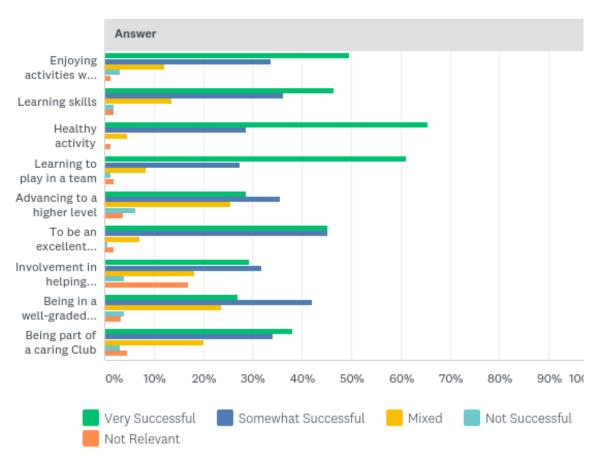
Answered: 168 Skipped: 57



Answer						
	MOST IMPORTANT	VERY IMPORTANT	SOMEWHAT IMPORTANT	NOT IMPORTANT	NOT RELEVANT	TOTAL
Enjoying activities with family & friends	24.70% 41	48.80% 81	24.10% 40	1.81% 3	0.60% 1	166
Learning skills	26.95% 45	59.88% 100	11.98% 20	0.00%	1.20% 2	167
Healthy activity	25.15% 41	57.06% 93	15.95% 26	1.84%	0.00%	163
Learning to play in a team	34.73% 58	58.08% 97	3.59% 6	1.80%	1.80%	167
Advancing to a higher level	10.43% 17	21.47% 35	48.47% 79	17.79% 29	1.84% 3	163
To be an excellent contributor to my team	16.77% 27	63.98% 103	17.39% 28	1.24% 2	0.62% 1	161
Involvement in helping activities such as coaching, refereeing, admin	4.94% 8	25.31% 41	46.30% 75	13.58% 22	9.88% 16	162
Being in a well- graded competition	14.81% 24	50.00% 81	29.01% 47	4.94% 8	1.23% 2	162
Being part of a caring Club	24.69% 40	59.26% 96	12.35% 20	1.23% 2	2.47% 4	162

Q7: Thinking now, how has it has turned out in practice?

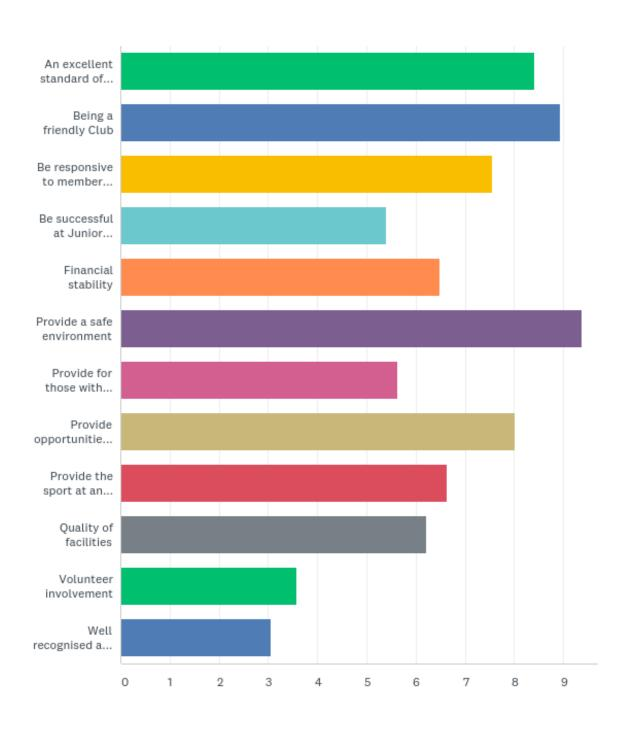




Answer						
	VERY SUCCESSFUL	SOMEWHAT SUCCESSFUL	MIXED	NOT SUCCESSFUL	NOT RELEVANT	TOTAL
Enjoying activities with family & friends	49.68% 78	33.76% 53	12.10% 19	3.18% 5	1.27% 2	157
Learning skills	46.45% 72	36.13% 56	13.55% 21	1.94% 3	1.94% 3	155
Healthy activity	65.58% 101	28.57% 44	4.55% 7	0.00%	1.30%	154
Learning to play in a team	61.15% 96	27.39% 43	8.28% 13	1.27% 2	1.91% 3	157
Advancing to a higher level	28.66% 45	35.67% 56	25.48% 40	6.37% 10	3.82% 6	157
To be an excellent contributor to my team	45.10% 69	45.10% 69	7.19% 11	0.65%	1.96%	153
Involvement in helping activities such as coaching, refereeing, admin	29.22% 45	31.82% 49	18.18% 28	3.90% 6	16.88% 26	154
Being in a well- graded competition	26.97% 41	42.11% 64	23.68% 36	3.95% 6	3.29% 5	152
Being part of a caring Club	38.06% 59	34.19% 53	20.00% 31	3.23% 5	4.52% 7	155

Q8: What do you think should be most important for the Club? Please rank from 1 (highest) to 12 (lowest).

Answered: 152 Skipped: 73



	1	2	3	4	5	6	7	8	9	10	11	12	TOTAL	SCORE
An excellent standard of communication at all levels	14.18% 20	12.06% 17	16.31% 23	12.77% 18	10.64% 15	7.09% 10	12.06% 17	5.67% 8	2.13% 3	4.26% 6	1.42% 2	1.42% 2	141	8.42
Being a friendly Club	20.57% 29	21.28% 30	8.51% 12	12 . 77% 18	9 . 22% 13	7.09% 10	7.09% 10	3,55% 5	2.84% 4	4.26% 6	2.13% 3	0.71% 1	141	8.94
Be responsive to member issues / concerns	5.59%	7.69% 11	12.59% 18	14.69% 21	11.89% 17	14.69% 21	9.09% 13	9.79% 14	6.99% 10	3.50% 5	2.80% 4	0.70% 1	143	7.56
Be successful at Junior Champ. and Senior elite levels	2.08%	4.17% 6	8.33% 12	7.64% 11	9.03% 13	4.86% 7	4,86% 7	14.58% 21	9.03% 13	9.72% 14	17.36% 25	8.33% 12	144	5.40
Financial stability	9.15% 13	4.93% 7	3.52% 5	7.75% 11	13.38% 19	8.45% 12	9.15% 13	13.38% 19	11.97% 17	8.45% 12	7.75% 11	2.11% 3	142	6.48
Provide a safe environment	23.78% 34	23.08% 33	13 . 29% 19	9.09% 13	8.39% 12	9.09% 13	4.90% 7	1.40% 2	1.40% 2	2.10% 3	0.70% 1	2.80% 4	143	9.37
Provide for those with special needs	0.70%	2.11% 3	5.63% 8	9.15% 13	9.15% 13	9.15% 13	18.31% 26	9.15% 13	10.56% 15	11.27% 16	7.75% 11	7.04% 10	142	5.62
Provide opportunities for all	17.48% 25	11.19% 16	10.49% 15	8.39% 12	9.09% 13	10.49% 15	6.29% 9	12,59% 18	4.90% 7	5.59% 8	2.10%	1.40% 2	143	8.02
Provide the sport at an affordable level	4.79% 7	7.53% 11	11.64% 17	8.22% 12	8.90% 13	10.27% 15	10.27% 15	6,85% 10	13.70% 20	6.85% 10	8.22% 12	2.74% 4	146	6.64
Quality of facilities	5.41% 8	5.41% 8	8.11% 12	6.76% 10	6.76% 10	9.46% 14	10.14% 15	11.49% 17	12.84% 19	19.59% 29	2.03%	2.03%	148	6.21
Volunteer involvement	1.34%	2.01% 3	0.67% 1	2.01% 3	2.68%	4.70% 7	4.70% 7	6.04% 9	15.44% 23	16.11% 24	26.85% 40	17.45% 26	149	3.57
Well recognised at state and national levels	1.35% 2	2.03% 3	4.73% 7	1.35% 2	2.03% 3	5.41% 8	2.70% 4	3,38% 5	5.41% 8	4.73% 7	17.57% 26	49.32% 73	148	3.05